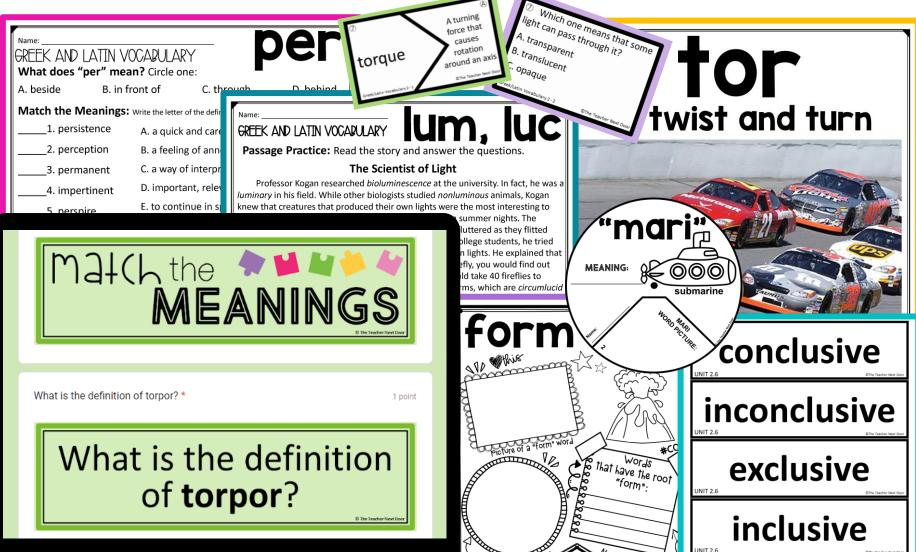
GREK-LATIN VOCABULARY: UNIT 2





5TH GRADE
THE TEACHER NEXT DOOR


9 WEEKS OF VOCABULARY ACTIVITIES

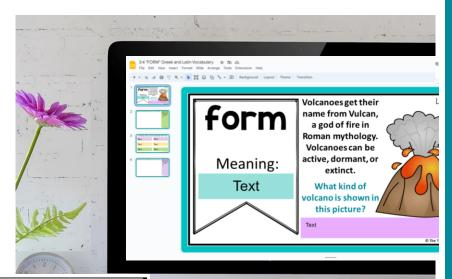
CONSISTENT WEEKLY

SCHEDULE:

- Monday: Introduce
- Tuesday: Review
- Wednesday: Passage
- Thursday: Game

Friday: Quiz









ersistence perspire perennials

PERFECT FOR:

The TEACHER next Door

- Class Lessons
- Independent Work
- Small groups/partners

ANCHOR CHARTS AND VOCABULARY CARDS



form manner or shape. super, sur, hyper



cud, clus



conclude inconclusive



Important, relevant

hyperbole

surplus

over, above

persistence

pertinent

To continue in spite of difficulties


WORKS WELL TO:

superior

- Introduce Roots/Affixes
- Reference and Review

THE TEACHER NEXT DOOR

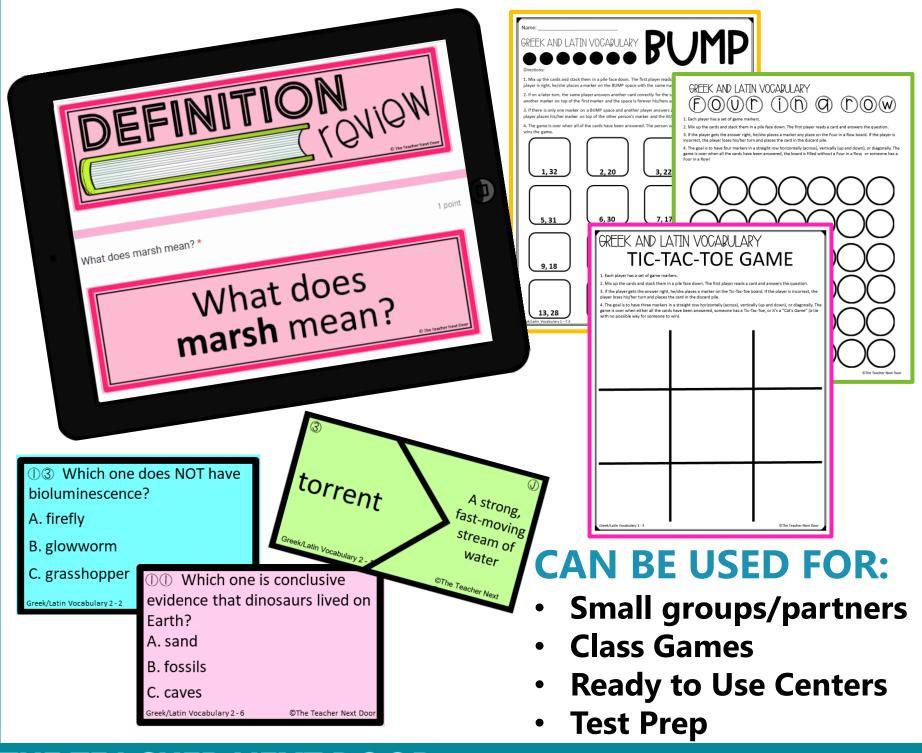
PRACTICE PAGES ND A WEEKLY QUIZ



- Independent Work

A VARIETY OF GAMES

DIGITAL IS NO PREP AND IS SELF-GRADING!



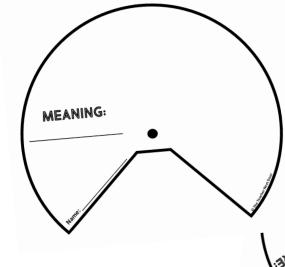
WHY USE STANDARDS-ALIGNED GREEK-LATIN VOCABULARY?

- You'll have a complete, ready-to-use bundle of Greek-Latin resources to help increase your students' word knowledge and vocabulary. This resource can help you easily supplement your reading block and can be used for independent work, reading centers, or whole-class games.
- This resource includes 300+ pages of print-and-go Greek-Latin practice and a NO PREP digital version (in self-grading Google Forms) to target essential vocabulary CCSS standards (and other similar standards). This bundle can help you SAVE TIME and make instructional lesson planning so much easier!
- Using this NINE WEEK bundle of GREEK-LATIN activities you can streamline planning and stop the endless searching! Everything you need for consistent, focused word skills and strategies practice is here, and the best part...it's all in ONE PLACE! You'll be able to teach Greek-Latin vocabulary confidently from the very first day!

EDITABLE EXTRA PAGES TO USE WITH ANY ROOT/AFFIX



Directions: Color the Greek/Latin picture showing _______. Add a picture and details. Cut out the semicircle. Place it on top and attach it to the other circle using a brad. Move the top semicircle to see the bottom circle's answers.



Greek/Latin Circle Directions: Fill in each section of the Greek/Latin circle. afts and root/base parts. Then write the whole word. tion 3: Write the afts of the whole word. tion 3: Write examples of of Vybase word in the whole word.

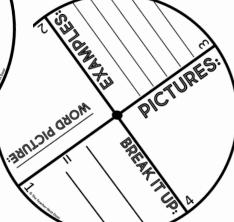
Alon 2: Write the affix or root/base word

Write the affix or root/base word in a creative way that shows its meaning.

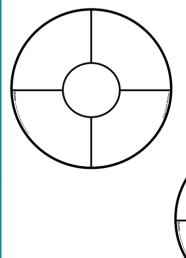
I should be affix or root that or root/base word.


I should be affix or root/base word.

I



Greek/Lalin Wheel





GREAT FOR:

- Small groups/partners
- Class Games
- Ready to Use Centers
- Test Prep

1 ROOT/AFFIX EACH WEEK

10 WORDS PER WEEK 5 EXTRA WORDS EACH WEEK FOR ENRICHMENT!

INCLUDES THESE ROOTS OR AFFIXES:

Week 1: tor

Week 2: lum, luc

Week 3: form

Week 4: per

Week 5: naut, naus, nav

Week 6: clud, clus

Week 7: mar, mari, mer

Week 8: super, sur, hyper

Week 9: sub



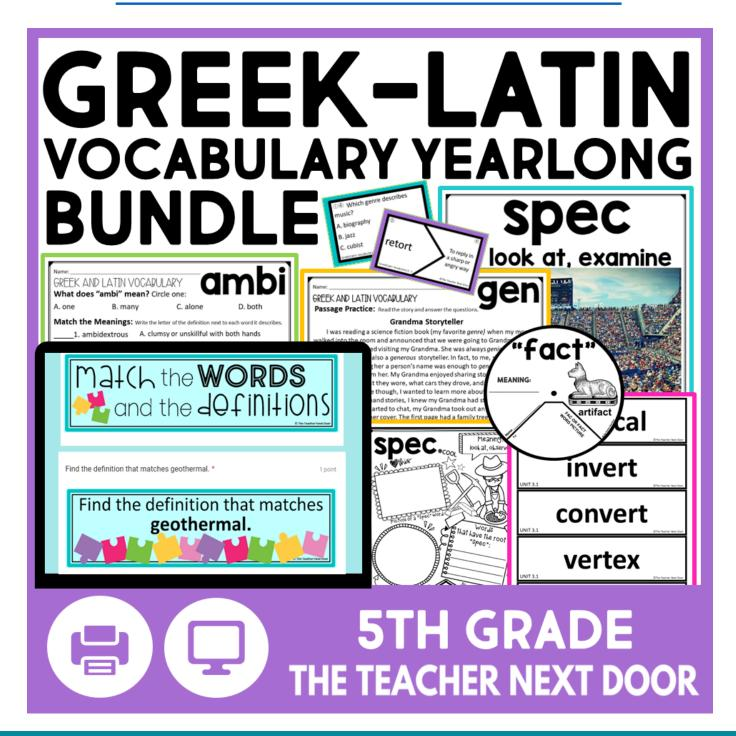
FREQUENTLY ASKED QUESTIONS:

- Which classrooms would benefit from Greek–Latin Vocabulary practice like this? This nine-week set of vocabulary is for you if your reading curriculum is lacking when it comes to focused Greek–Latin word practice. If you'd like to stop endlessly searching for engaging vocabulary that aligns with essential reading standards and are looking for a consistent, easy-to-use vocabulary system, this bundle is for you.
- What age is best suited for this Greek-Latin Vocabulary Unit? This resource is aligned to 5th grade reading standards. The resource can also be used with older students in need of extra practice and support or for enrichment for younger students. Teachers, homeschool educators, and tutors have used the materials successfully.
- How could this nine-week bundle be used in my classroom? This resource is extremely versatile. Many teachers will use the Greek-Latin Vocabulary as part of their literacy stations. You can also use the materials for Independent work, small groups, whole-class games, partner practice, exit slips, or test prep too.

SAVE more and get MORE when you purchase the

YEARLONG BUNDLE

CLICK HERE to take a look!



At The Teacher Next Door, we know that you strive to be an effective reading teacher while maintaining a healthy work-life balance. In order to do that, you need resources that are impactful, yet simple. The problem is that most reading resources and curriculums out there are far from simple. The pages upon pages of daily lesson plans are just plain overwhelming. We believe teachers should be living their lives outside the classroom, and not spending hours lesson planning and searching for resources.

Now, more than ever, teachers need space to be themselves, which is why we create and support teachers with timesaving tips and standards-aligned resources.

We can't wait to help you get started.

A NOTE ABOUT OUR CEO AND FOUNDER: Jenn Larson is the creator and founder of The Teacher Next Door. With over 20 years of experience in the classroom and a Master's Degree in Curriculum and Instruction, Jenn specializes in creating resources for upper elementary students. Her goal is to support teachers by providing ready-to-use resources that target standards and help students grow in amazing ways.

REACH OUT AT: contact@the-teacher-next-door.com



THE TEACHER NEXT DOOR