SUPPORTING IDEAS PARAGRAPH WRITING

RATE THE SUPPORTING () () () (S)

- Supporting ideas should...
- Add information to or clarify the topic sentence idea
- · Help the reader better understand the topic sentence
- Prove that the topic sentence is accurate

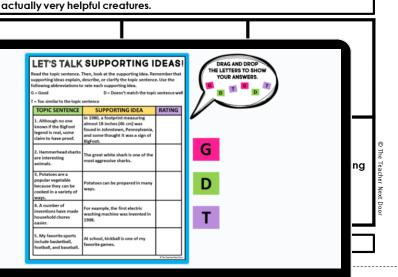
Read the topic sentence. Then, read the supporting ideas. If the supporting idea provides extra information about the topic sentence and is related to it, add a + sign on the line. If not, add a

Topic Sentence: Elephants are brilliant animals.

Supporting Idea 1: One sign that elephants are intelligent is that

PARAGRAPH WRITING: SUPPORTING IDEAS SORT

TOPIC SENTENCE: While some people may think bats are creepy, they are



CAN YOU IDENTIFY ((IT?)



EXAMPLE

Read each set of sentences. Identify each type of sentence using the abbreviations below: Supporting Ideas = S Topic Sentence = T

Remember... Topic sentences are BIG ideas. The whole paragraph describes and explains the topic sentence. Supporting ideas are medium ideas. They are smaller than topic sentences because they describe one part of the topic sentence idea.

ONE OF THESE THINGS IS NOT LIKE THE OTHER 7

EXAMPLE

When writing a paragraph, all three supporting ideas should directly relate to the topic sentence, but they should also be related to each other in a clear way.

When the supporting ideas are related to each other, we call them parallel.

For example, if a paragraph is about painting (let's imagine painting as a broad topic), here are some possibilities for supporting idea topics:

THE BIG PICTURE - CONCEPT MAP:

PARAGRAPH STRUCTURE

Most paragraphs follow this structure. They begin with a topic sentence, which is the main idea of the paragraph. They have three supporting ideas that clarify or prove the topic sentence. Each supporting idea has 1 - 3 details to describe and explain it. The paragraph ends with a conclusion sentence that reinforces the idea in the topic sentence.

TOPIC SENTENCE

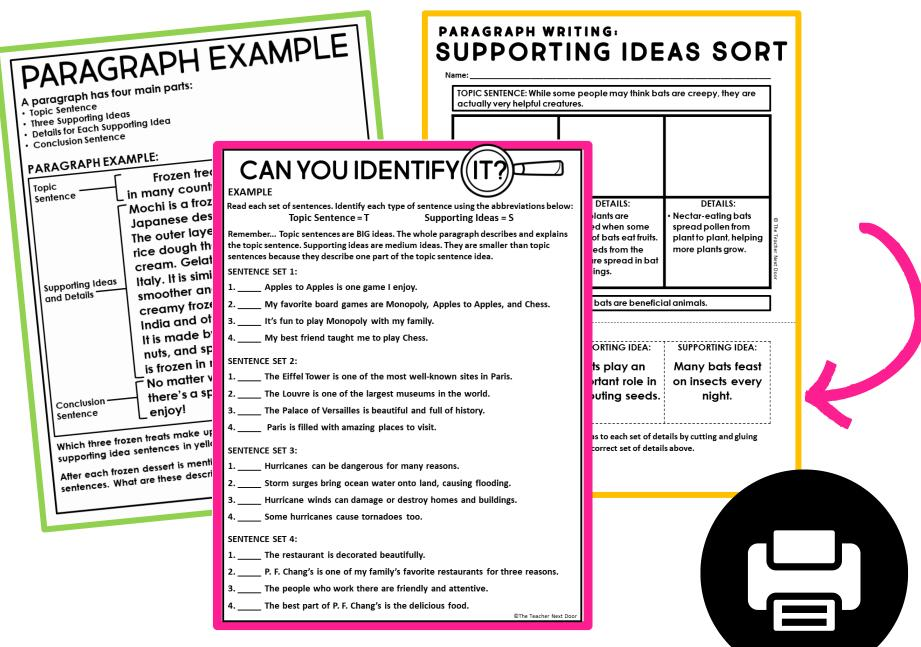
SUPPORTING IDEA 1



6TH GRADES THE TEACHER NEXT DOO

2 FLEX FORMATS

PRINTABLE, HANDS-ON PRACTICE JUST PRINT AND GO!

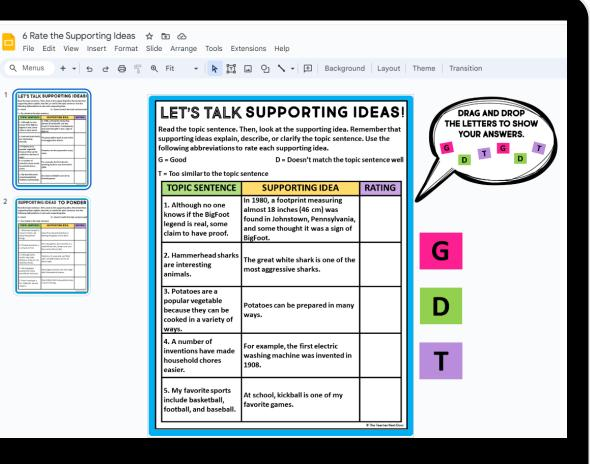



2 FLEX FORMATS

NO PREP DIGITAL!

- GOOGLE SLIDES ACTIVITIES
- GOOGLE FORMS SORT

EASY TO SHARE WITH STUDENTS!





VISUAL REFERENCES

SUPER SIMPLE - 8 POSTERS PRINT OR CLICK AND SEND!

REMIND YOUR STUDENTS ABOUT PARAGRAPH CONCEPTS!

Paragraph Color Coding

- Topic Senf Supporting
- Supporting
- Details

· Conclusion | Sentences with Sentence | facts, reasons, | or details that support the topic of the paragraph

Ideas

Details

00

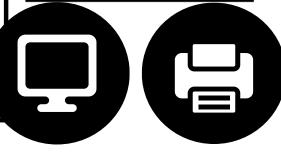
10

br **Parallel** or Ideas X

> All supporting ideas should go together, be related, or be similar in some way

The Magical **Number Three**

There are usually three supporting ideas for each paragraph



ASK THE EXPERTS

"I'D DEFINITELY RECOMMEND IT!"

- KATELIN, 4TH GRADE TEACHER

"THE CONTENT IS INTERESTING AND ENGAGING FOR THE KIDS!"

- GABRIELA, 4TH GRADE TEACHER

"SO HELPFUL FOR MY CLASSROOM!"

- SAMANTHA, 5TH GRADE TEACHER

THE TEACHER NEXT DOOR

SUPPORTING IDEAS FAQ

Which classrooms would benefit from a Supporting Ideas in Paragraph Writing Unit like this?

This Supporting Ideas in Paragraph Writing Unit is for you if your writing curriculum is lacking when it comes to focused, explicit writing instruction and practice. If you'd like to stop endlessly searching for resources to help improve your students' writing and are looking for an organized, step-by-step way to teach paragraph writing, this resource is for you.

What age is best suited for this Supporting Ideas Unit?

This Supporting Ideas Unit works well with 3rd - 6th grade students, but it can also be used with older students needing extra practice. In fact, many middle school and high school students have had success using it. It can also be used as enrichment for younger students. Teachers, homeschool educators, and tutors have used the materials successfully.

How can this resource be used in my classroom?

Many teachers will use this writing unit in their daily writing lessons. There are whole class materials as well as activities that can be completed independently or for partner practice.

THE TEACHER NEXT DOOR

WHO IS TTND?

At The Teacher Next Door, we know that you strive to be an effective writing teacher while maintaining a healthy work-life balance. In order to do that, you need resources that are impactful, yet simple. The problem is that most writing resources and curriculums out there are far from simple. The pages upon pages of daily lesson plans are just plain overwhelming. We believe teachers should be living their lives outside the classroom, and not spending hours lesson planning and searching for resources.

Now, more than ever, teachers need space to be themselves which is why we create and support teachers with timesaving tips and standards-aligned resources.

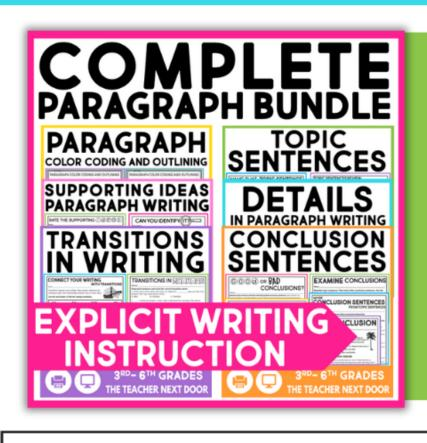
We can't wait to help you get started.

A NOTE ABOUT OUR CEO AND FOUNDER: Jenn Larson is the creator and founder of The Teacher Next Door. With over 20 years of experience in the classroom and a Master's Degree in Curriculum and Instruction, Jenn specializes in creating resources for upper elementary students. Her goal is to support teachers by providing ready-to-use resources that target standards and help students grow in amazing ways.

REACH OUT AT: contact@the-teacher-next-door.com



A BETTER WAY TO TEACH WRITING





BETTER RESOURCES. BETTER INSTRUCTION.

BETTER PARAGRAPHS, EVERY TIME.